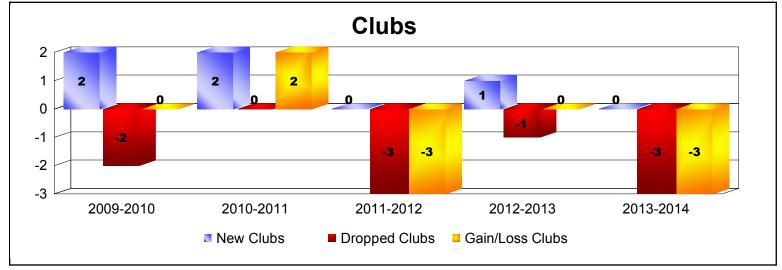
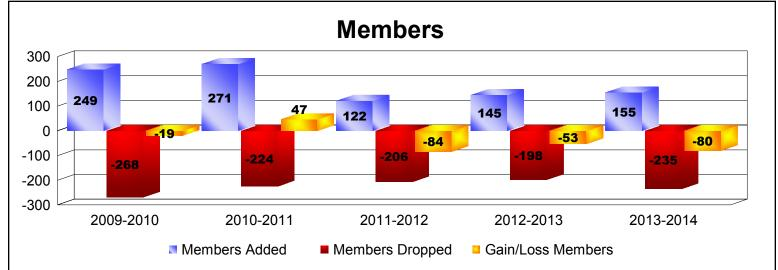
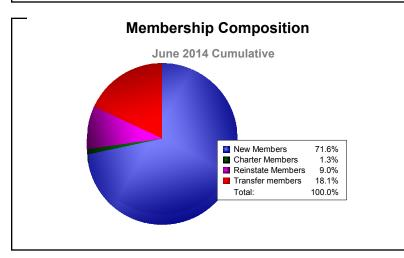
District 4 C6

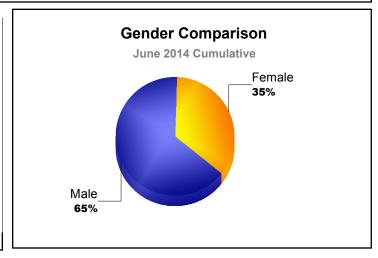
As of June 2014 Cumulative

Year	New Clubs	Dropped Clubs	Gain/ Loss Clubs	New Members	Charter Members	Reinstate Members	Transfer Members	Total Member Added	Total Members Dropped	Gain/ Loss Members
2009-2010	2	-2	0	162	67	10	10	249	-268	-19
2010-2011	2	0	2	169	71	26	5	271	-224	47
2011-2012	0	-3	-3	110	0	5	7	122	-206	-84
2012-2013	1	-1	0	100	22	6	17	145	-198	-53
2013-2014	0	-3	-3	111	2	14	28	155	-235	-80
Average	1	-2	-1	130	32	12	13	188	-226	-38









MBR0065 Page 1 of 1 9/2/2014 12:28:19PM